Integrated Transformation



Cautionary Statement

FORWARD-LOOKING STATEMENTS

This presentation contains "forward-looking statements". These forward-looking statements relate to Coca-Cola FEMSA, S.A.B. de C.V. its Subsidiaries ("KOF") and their businesses, and are based on KOF management's good faith expectations regarding KOF and its businesses. Recipients are cautioned not to put undue reliance on such forward-looking statements, which are not a guarantee of performance and are subject to a number of uncertainties and other factors, many of which are outside KOF's control, that could cause actual results of KOF and its businesses to differ materially from such statements. KOF is under no obligation, and expressly disclaims any intention or obligation, to update or alter any forward-looking statements, whether as a result of new information, future events or otherwise.

CONFIDENTIALITY

The nature of all the information in this presentation is proprietary and confidential.

ADDITIONAL INFORMATION AND WHERE TO FIND IT

Documents filed by KOF are available at the Securities and Exchange Commission's public reference room located at 450 Fifth Street, N.W., Washington, D.C. 20594. Investors and security holders may call the Commission at 1-800-SEC-0330 for further information on the public reference room. Free copies of all of KOF's filings with the Commission may also be obtained by directing a request to:

COCA-COLA FEMSA

Mario Pani # 100, Piso 7, Col. Santa Fé Cuajimalpa 05348, México D.F., México



INVESTOR RELATIONS

María Dyla Castro Varela Jorge Alejandro Collazo Pereda María Fernanda García Cruz

@ kofmxinves@kof.com.mx

KOF Overview highlights



Corporate structure









Voting: 63.0% **Economic: 47.2%**



Voting: 37.0% **Economic: 27.8%**



Voting: Economic: 25.0%



More than 290 Mn consumers 1

More than **1.9** Mn points of sale ¹

More than **80,000** employees ¹

48 production plants ¹

292 distribution centers ¹

~19 Bn Transactions ¹

~3.3 Bn Unit Cases 1

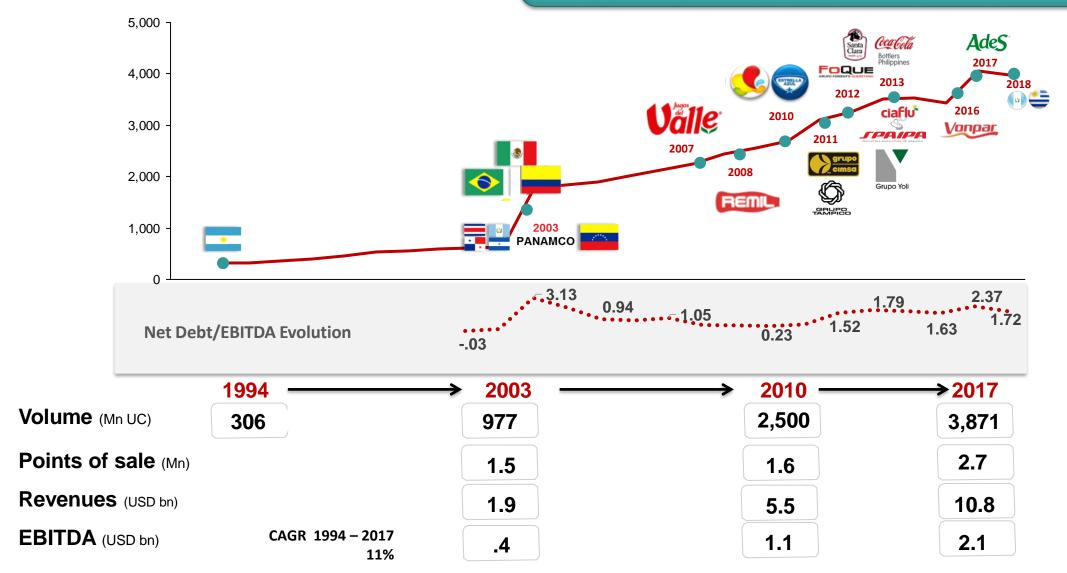
US\$ +9.6 Bn in Revenues 1

US\$ ~1.9 Bn in EBITDA 1



KOF Overview Evolution

Over the past 20 years, we have travelled a successful journey by consolidating across territories and categories with a solid financial discipline



KOF Overview

Coca-Cola System

"KOF has consolidated its leadership position within the Coca-

Cola System"

The 10 largest bottlers of the Coca-Cola system by sales volume

Vol. (Mn UC)
3,440
2,502
2,104
2,084
1,237
1,512
756
748
607
551

Operative Results

Mexico & CAM Division

~103 million consumers

~1 million points of sale

~11 bn transactions⁽¹⁾

~2 bn unit cases⁽¹⁾

~USD 5.1 bn (1) in Revenues

~USD 1.1 bn (1) in EBITDA

EBITDA Margin (1) 20.4%

(1) Last twelve months figures September 2018

As of % of KOF

Volume → 62%

Revenues → 54%

EBITDA → 56%



South America Division

~179 million consumers

~1 million points of sale

~8 bn transactions⁽¹⁾

~1.3 bn unit cases⁽¹⁾

~USD 4.4 bn(1) in Revenues

~USD 830 MM (1) in EBITDA

EBITDA Margin (1) 18.9%

(1) Last twelve months figures September 2018

As of % of KOF

Volume → 38%

Revenues →46%

EBITDA → 44%



Strategic Framework

Multi-category beverage leader with global footprint

CATEGORIES

GEOGRAPHIES



- Growth in sparkling beverages
- Profitable growth in stills
- Accelerated growth in dairy



OPERATING MODEL TRANSFORMATION

- Commercial Digital Platform
- Scalable Solutions in Supply Chain
- Global Business Services to leverage growth
- Innovative IT strategy



CULTURAL EVOLUTION

- Connected and inspiring leadership
- Our talent is key
- Inside-out perspective and innovation



CHOICES FOR EVERY LIFESTYLE



SUSTAINABLE COMMUNITIES AND ENVIRONMENT

SUSTAINABILITY



PROFESSIONAL DEVELOPMENT AND WORKPLACE RIGHTS

SOSTAINABILI

Disciplined capital allocation

Strategic mergers and acquisitions

Strategic Framework

Winning Portfolio

169 Leading multi-category brands

CSD's



NCB's



Water



Dairy / Plant-based



- ✓ Reinforcing CSDs growth through innovation and affordability
- ✓ Reformulating our portfolio...41% of the brands are low or no calorie beverages
- ✓ Diversifying aggressively in Stills... 31% of our brands have vitamins, fiber, minerals, or nutritional supplements
- ✓ Developing our water portfolio



Strategic Framework

Winning Portfolio

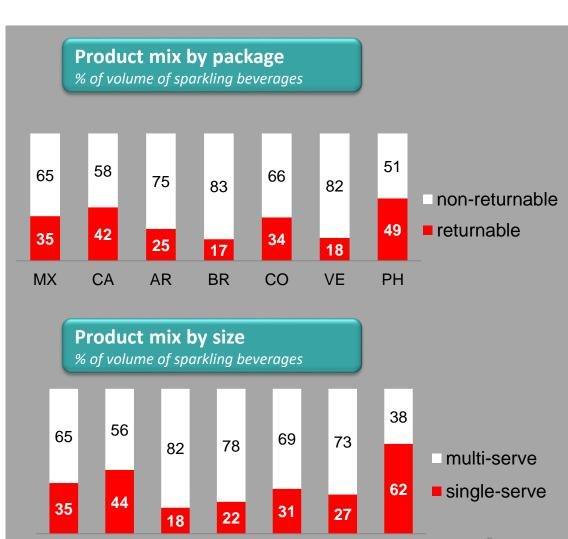
We continue to improve our portfolio of affordable and returnable packages

	Sparkling Beverages	Water &	Still
		Bulk Water	Beverages
VOLUME MM UCs	3,028	580	263
MIX Portfolio	78.2%	15%	6.7%



TRANSACTIONS MM 21,572 1,920 2,383





MX

CA

AR

BR

CO

VE

PH

Strategic Framework Operating Model





Commercial Initiatives

Kofmmercial Digital Platform

- ✓ Granular Segmentation
- ✓ Targeted Activities
- ✓ POS Potential
- ✓ Execution Improvement

Scaled KDP in record time:

- ❖7 countries
- **♦**>9,000 routes
- ❖>3.2 bn UC with SFA







Corporate Initiatives

Global Business Services

- ✓ Shared Service Centers to drive automation and efficiencies for finance, procurement and HR
- ✓ Successful deployment in Corporate and Mx



Supply Chain Initiatives

Digital Distribution

- ✓ Operational savings
- ✓ Better route planning
- ✓ Service level improvement



2,500 routes

Mobile App

Telematics

Live WEB Platform

Supply Chain Planning Transformation

- ✓ Centralized planning to optimize costs and capital
- ✓ Optimal technological tools to support our processes on Cloud
- ✓ Deployed in Mexico and Colombia







Manufacturing Management Model

- ✓ Standardized practices driving improvement of Efficiency, Safety and Sustainability metrics
- ✓ Deployed in Mexico and Brazil





Operational Excellence

We strive for excellence in everything we do



Obsessive Focus on Consumer & Client





Our consumers and clients are at the center of everything we do



Agile Decision Makers

We are action oriented, making fast and assertive decisions

People First

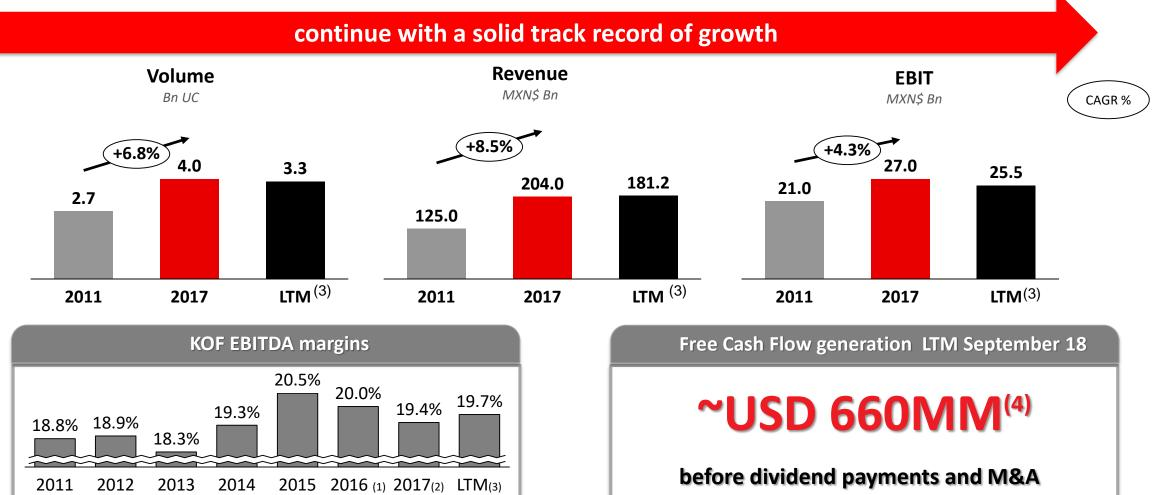
We value our people and work as one KOF

Owners Mentality

We think and act like owners, with focus on results

Operative Results

We continue generating shareholder value through our operating and financial discipline



- (1) 2016 figures includes one month of Vonpar (Dec '16)
- (2) KOF started consolidating Philippines on February 2017
- (3) LTM not including the Philippines
- (4) KOF Free Cash Flow without Venezuela

Sustainability Initiatives



OUR 2020 GOAL

TO REDUCE our water use ratio to 1.5 liters of water per liter of beverage

*FY 2015 1.77 *FY 2017 1.65



OUR 2020 GOALS

TO RECYCLE at least 90% of the waste we generate in every one of our bottling plants.

*FY 2017 94.4% Total KOF

TO INCLUDE 25% OF RECYCLED materials in our PET packaging.

*FY 2015 14.6 *FY 2017 21.2

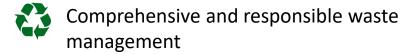


OUR 2020 GOALS

REDUCE THE CARBON FOOTPRINT of our value chain by 20% against our 2010 baseline.



- Facilitating access to safe water and sanitation in our communities
- Wastewater treatment



Post-consumption collection

Integrate recycled materials in our packaging

In 2017
we launched a 100%
recycled PET
bottle for our Ciel
water brand.

- Clean energy consumption
- Vehicle Efficiency
- Reducing Manufacturing emissions

38% of the electric power in our operations comes from clean sources, 57% in Mexico and 100% in Brazil.



Investors presentacion

November 2018